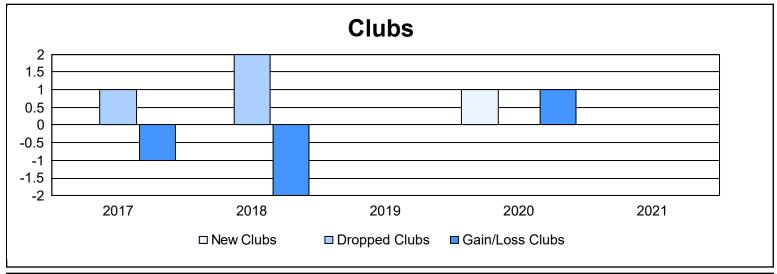
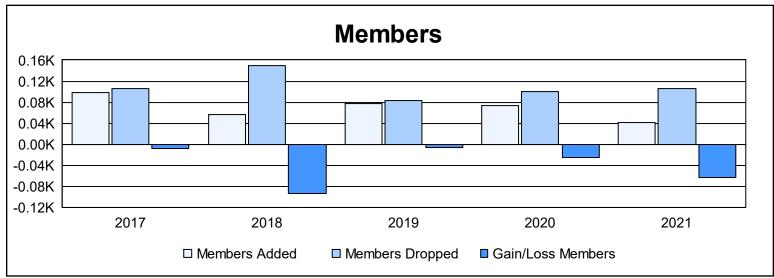
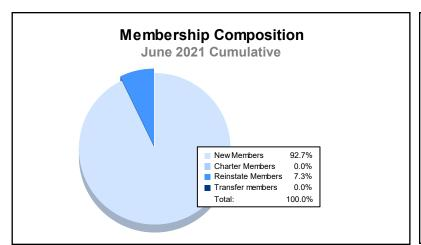
District 8 L

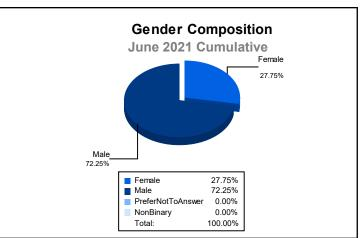
As of June 2021 Cumulative

Year	New Clubs	Dropped Clubs	Gain/ Loss Clubs	New Members	Charter Members	Reinstate Members	Transfer Members	Total Member Added	Total Members Dropped	Gain/ Loss Members
2016-2017	0	1	-1	89	0	3	6	98	106	-8
2017-2018	0	2	-2	49	0	3	4	56	149	-93
2018-2019	0	0	0	75	0	1	1	77	83	-6
2019-2020	1	0	1	46	24	2	2	74	100	-26
2020-2021	0	0	0	38	0	3	0	41	105	-64
Average	0	1	0	59	5	2	3	69	109	-39









MBR0065 Page 2 of 2 2/5/2022 4:56:32AM